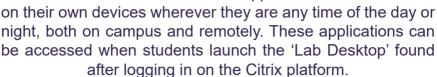




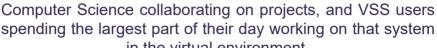
CITRIX DESKTOP VIRTUALISATION



For students this means that Lab applications are accessible



Staff have access to the 'Staff Desktop - Multi Session' virtual desktop through which they can use general purpose applications such as MS Office and GroupWise, as well as network drives or any other resource which is accessible only on campus.



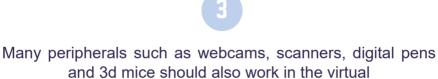
There are also special case virtual desktops which have been prepared for specific user groups such as students from

in the virtual environment. SAVING AND PERSISTENCE



When using the Windows Workspace App client (or when using the light version, which runs in your browser) to access the virtual desktop, you can transfer files back and forth between the client device and virtual machine with ease. Based on the latter, it does not work when using Linux, Mac, or mobile clients. In the Getting Started guides for staff and students, you can find more information on the different options and how to use these environments.

folder. Take note - files and folders in your Documents folder will be available every time you log in to a virtual Desktop.





environment.

LOCKDOWN AND ZERO RATING

Phase 1 of the Lab Virtualisation project, initially deployed only to several physical computer labs across the NWU campuses by the 20th of April 2020. Still, with the lockdown implementation, the focus shifted to quickly delivering the service to students - and staff - now having to work from home. Due to the previous, it was advantageous as the Citrix platform is optimized for low bandwidth connections, meaning even users with slow or unstable connections could benefit from it. Part of this optimization is also minimizing data usage to help users with usage limits. And finally, Citrix was one of the platforms which were zero-rated for use by NWU students. Are you looking for additional software or features on the Vir-

LINKS TO SERVICE

tual Desktops? Log a Citrix Request on the NWU Support Portal, and we'll be in touch to discuss it further.

Read more about how to get started using this service on the NWU IT Service Catalogue: http://services.nwu.ac.za/it-service-catalogue/pc-lab-virtualisation